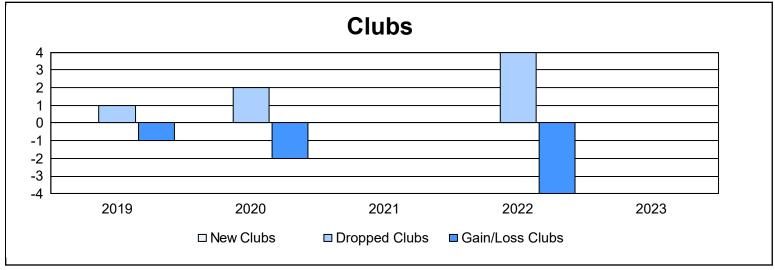
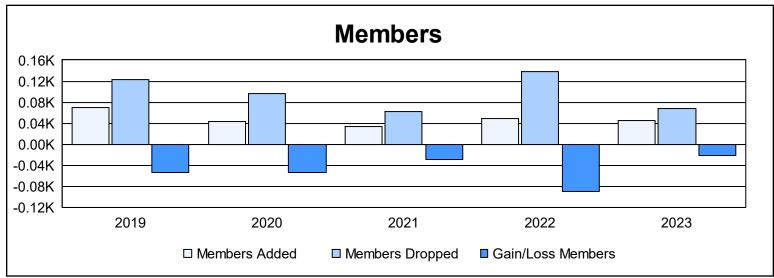
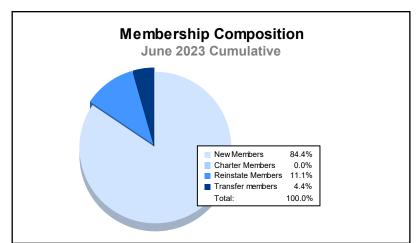
District 22 A

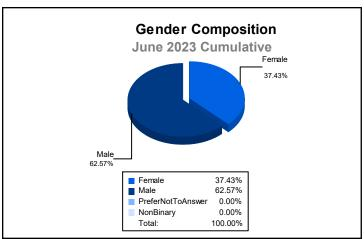
As of June 2023 Cumulative

Year	New Clubs	Dropped Clubs	Gain/ Loss Clubs	New Members	Charter Members	Reinstate Members	Transfer Members	Total Member Added	Total Members Dropped	Gain/ Loss Members
2018-2019	0	1	-1	55	1	6	8	70	123	-53
2019-2020	0	2	-2	32	0	0	12	44	97	-53
2020-2021	0	0	0	16	12	5	0	33	63	-30
2021-2022	0	4	-4	42	0	3	3	48	138	-90
2022-2023	0	0	0	38	0	5	2	45	67	-22
Average	0	1	-1	37	3	4	5	48	98	-50









MBR0065 Page 2 of 2 5/10/2024 0:27:31PM